



#### URBAN CONVENIENCE

Because you want more time to do the things you love, Setia Alam has been thoughtfully planned to ensure that all facilities, parks and recreation are just a stone's throw away from your home.

Playgrounds, kindergartens, a community hall, surau, gym, sports courts, lush gardens and more are just a short walk away at the Village Green.



## PRIMARY, SECONDARY & PRIVATE SCHOOLS

SRJK (C) Pin Hwa (1)

SJK (T) Ladang North Hummock SK Setia Alam SMK Setia Alam Tenby International School Peninsula International School Australia REAL Kids

IDRISSI International School



## SETIA CITY

S P Setia HQ Setia City Convention Centres Setia City Residences Top Glove Tower Trefoil Courtyard by Marriott Audi Centre Kossan HQ (future)



Maybank CIMB Bank Hong Leong Bank Ambank RHB Bank Bank Simpanan Nasional Bank Islam Public Bank



Wetland Park Urban Park Setia City Park Town Park Western Park Active Park




Setia City Mall LuLu Hypermarket Lotus's Village Grocer











# THE SERENITY OF WATER THE BEAUTY OF NATURE

Charmingly set between creeks and greens, the Bywater Homes collection blends contemporary design with the most scenic surroundings. Suited to multigenerational families, it will breathe new life into everyday pursuits.



# SHARED ADVENTURES SOLO PURSUITS

Live or learn, work or play, the enclave's appealing surrounds are perfect to escape the humdrum routine of your day, to discover new hobbies or simply reconnect with people amidst a wonderful mix of amenities and well-planned streetscapes.









#### LIVELY ENVIRONS

### TRANQUIL NEIGHBOURHOOD

The Active Park, a vibrant community space linked via a walking and cycling path centres the neighbourhood.

Its delightful views, fresh air and, interesting flora and fauna invite residents, young or old, to step outside, get active and enjoy the great outdoors together.

#### FACILITIES HIGHLIGHTS













Pump Track

Basketball Court

Teng Teng Game (Hopscotch)

Mini Skatepark

Pavilion



Gazebo











Viewing Deck





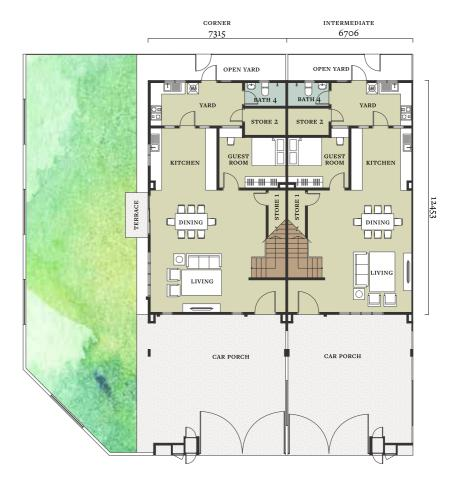
#### TYPE G

Scenically set amidst parks and wetlands, the welcoming spaces of the home, including three ensuite bedrooms upstairs and an additional yard will put a spring into your step as you go about your day.



CORNER 2551 SF INTERMEDIATE
2198 SF





GROUND FLOOR



FIRST FLOOR



#### TYPE H

Shaped by the land's terrain and smartly designed around the upstairs and downstairs family areas, loved ones will thrive here. Interacting, roaming and playing freely, content in each other's company.



CORNER
2551 SF

INTERMEDIATE
2104 SF

4



GROUND FLOOR



FIRST FLOOR



#### TYPE J

Well-placed glass doors and large windows draw more light, air and views inside, evoking larger and livelier living spaces that will entice family members to stay in more and do more together.



CORNER 2593 SF

INTERMEDIATE 2233 SF

4

OPEN YARD OPEN YARD DINING DINING CAR PORCH CAR PORCH GROUND FLOOR

CORNER 7315

intermediate 6706



FIRST FLOOR



## PANICUM SERIES BYWATER HOMES

~>>>>

A native prairie grass that is beautiful yet tough and functional, the Panicum species provides food and cover for birds and insects. In the wild, the taller varieties form scenic natural screens while the shorter variety creates stunning sweeps of colour and texture in landscapes.



## VALIDUM 2-STOREY TERRACES BYWATER HOMES





SECURITY



NATURAL ENVIRONMENT





SPACIOUS CAR PORCH



LANDSCAPED WATERWAYS



CONVENIENT LOCATION



The countless ways to unwind in this expansive home are accentuated by its warm aesthetic and pleasing green views just outside your door.

### SPECIFICATIONS

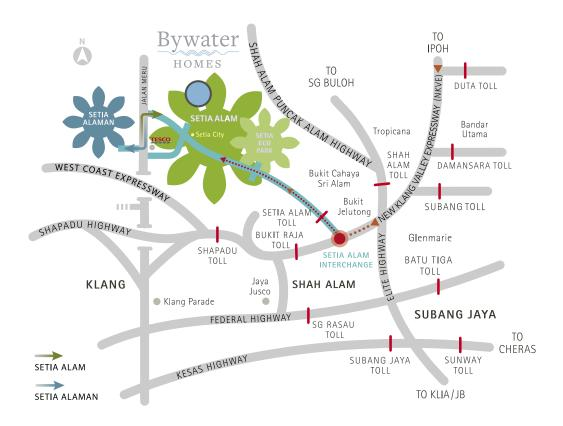
~~~~~

| STRUCTURE                                                | Reinforced Concrete                                                                                 |  |  |  |  |
|----------------------------------------------------------|-----------------------------------------------------------------------------------------------------|--|--|--|--|
| WALL                                                     | Masonry / Reinforced Concrete / Drywall and/or Precast Panel                                        |  |  |  |  |
| ROOFING MATERIAL                                         | Concrete Slab / Concrete Roof Tiles                                                                 |  |  |  |  |
| ROOF FRAMING                                             | Metal Truss                                                                                         |  |  |  |  |
| CEILING                                                  | Concrete Slab / Plaster Ceiling                                                                     |  |  |  |  |
| WINDOWS                                                  | Aluminium Framed Glass Window / M.S. Grille                                                         |  |  |  |  |
| DOORS                                                    |                                                                                                     |  |  |  |  |
| Main Entrance                                            | Timber Door                                                                                         |  |  |  |  |
| Side Entrance                                            | Aluminium Framed Glass Sliding Door (End & Corner Unit Only)                                        |  |  |  |  |
| Back Entrance                                            | M.S. Grille Door                                                                                    |  |  |  |  |
| Others                                                   | Flush Door / Louvred Door                                                                           |  |  |  |  |
| IRONMONGERY                                              | Quality Ironmongery                                                                                 |  |  |  |  |
| TURFING                                                  | Provided (End & Corner Unit Only)                                                                   |  |  |  |  |
| WALL FINISHES                                            |                                                                                                     |  |  |  |  |
| Kitchen                                                  | 1500mm High Porcelain Tiles                                                                         |  |  |  |  |
| Bath                                                     | 2400mm High Porcelain Tiles                                                                         |  |  |  |  |
| Others                                                   | Plaster and Paint                                                                                   |  |  |  |  |
| FLOOR FINISHES                                           |                                                                                                     |  |  |  |  |
| Living / Dining / Kitchen / Yard /<br>Guest Room / Baths | Porcelain Tiles                                                                                     |  |  |  |  |
| Store                                                    | Ceramic Tiles                                                                                       |  |  |  |  |
| Bedrooms / Family Area / Staircase                       | Laminated Floor                                                                                     |  |  |  |  |
| Car Porch                                                | Porcelain Tiles                                                                                     |  |  |  |  |
| Terrace                                                  | Porcelain Tiles (End & Corner Unit Only)                                                            |  |  |  |  |
| Others                                                   | Cement Render                                                                                       |  |  |  |  |
| FENCING                                                  | Masonry and Cement Plank Fencing / Wire Mesh Fencing with M.S. Gat<br>Refuse Chamber and Letter Box |  |  |  |  |

|                         | Corner      | End  | Inter-  | Corner |     |                   |        |     |                   |
|-------------------------|-------------|------|---------|--------|-----|-------------------|--------|-----|-------------------|
|                         |             |      | mediate | Corner | End | Inter-<br>mediate | Corner | End | Inter-<br>mediate |
| ELECTRICAL INSTALLATION |             |      |         |        |     |                   |        |     |                   |
| 13 Amp Plug Point       | 23          | 23   | 23      | 23     | 22  | 22                | 23     | 23  | 23                |
| Lighting Point          | 29          | 29   | 28      | 29     | 28  | 27                | 30     | 30  | 29                |
| Air-Conditioning Point  | 5           | 5    | 5       | 5      | 5   | 5                 | 5      | 5   | 5                 |
| Ceiling Fan Point       | 7           | 7    | 7       | 7      | 7   | 7                 | 7      | 7   | 7                 |
| TV Point                | 3           | 3    | 3       | 3      | 3   | 3                 | 3      | 3   | 3                 |
| Gate Light Point        | 1           | 1    | 1       | 1      | 1   | 1                 | 1      | 1   | 1                 |
| Doorbell Point          | 1           | 1    | 1       | 1      | 1   | 1                 | 1      | 1   | 1                 |
| Water Heater Point      | 1           | 1    | 1       | 1      | 1   | 1                 | 1      | 1   | 1                 |
| Solar Heating System    | 1           | 1    | 1       | 1      | 1   | 1                 | 1      | 1   | 1                 |
| Booster Pump            | 1           | 1    | 1       | 1      | 1   | 1                 | 1      | 1   | 1                 |
| Auto Gate Point         | 1           | 1    | 1       | 1      | 1   | 1                 | 1      | 1   | 1                 |
| INTERNAL TELEPHONE TRUN | NKING & CAB | LING |         |        |     |                   |        |     |                   |
| Telephone Point         | 1           | 1    | 1       | 1      | 1   | 1                 | 1      | 1   | 1                 |
| SANITARY & PLUMBING     |             |      |         |        |     |                   |        |     |                   |
| WC                      | 4           | 4    | 4       | 4      | 4   | 4                 | 4      | 4   | 4                 |
| Wash Basin              | 4           | 4    | 4       | 4      | 4   | 4                 | 4      | 4   | 4                 |
| Shower                  | 4           | 4    | 4       | 4      | 4   | 4                 | 4      | 4   | 4                 |
| Kitchen Sink            | 2           | 2    | 2       | 2      | 2   | 2                 | 2      | 2   | 2                 |

#### LOCATION MATTERS

Bywater Homes is situated next to water and award-winning parks. All your needs and wants are easily fulfilled at the nearby Setia Taipan Commercial Precincts and Setia City with a variety of lifestyle amenities, education, medical care and shopping just a short drive away.



Getting around is a cinch here. Setia Alam is just minutes away from key destinations via the NKVE-Setia Alam Link (Exit 102).



Two link roads connect Setia Alam directly with Shah Alam. The link road via Desa Alam U12 leads to Seksyen 7. The second link road to Seksyen U10 Shah Alam/ Alam Budiman will offer easy access to the upcoming DASH Highway that links to four highways i.e. the Guthrie Corridor Expressway, NKVE, LDP and Penchala Link.













setiaalam.com.my

Setia Alam Welcome Centre No. 2, Jalan Setia Indah AD U13/AD, Setia Alam Seksyen U13, 40170 Shah Alam, Selangor, Malaysia F 603 3345 2255 E bsa-sales@spsetia.com



